

Survey Analysis:

2nd EULAR Online Course on Patient Education for Physicians and Health Professionals

Total number of learners: 21

Survey format: Participants are asked to rate on how much they agree with the statement on a scale of 1 to 10; 10 being the best score.

Quicklinks:

Module 1 – General considerations (With the partnership of ReCONNET)

Module 2 – Practise of patient education

Module 3 – Concreate realisation of a patient education programme

Module 4 – Future of patient education



Module 1 - General considerations (With the partnership of ReCONNET)

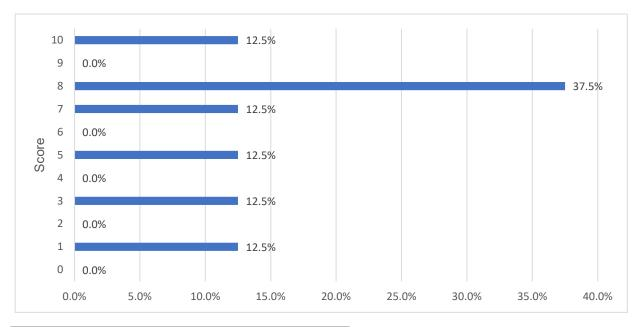
Number of survey participants: 8

Survey participants were asked to give a score between 0 to 10.

0 being very poor.

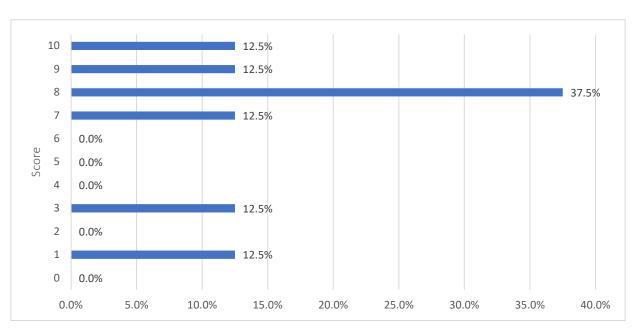
10 being excellent.

Q1: The module was very well organised



Score	0	1	2	3	4	5	6	7	8	9	10
Count	0	1	0	1	0	1	0	1	3	0	1

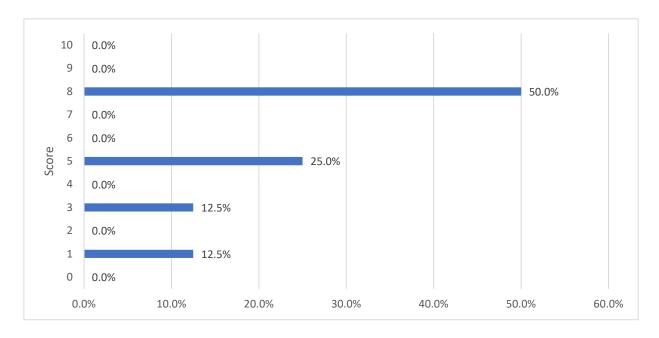
Q2: The learning objectives and actual teaching content matched well



Score	0	1	2	3	4	5	6	7	8	9	10
Count	0	1	0	1	0	0	0	1	3	1	1

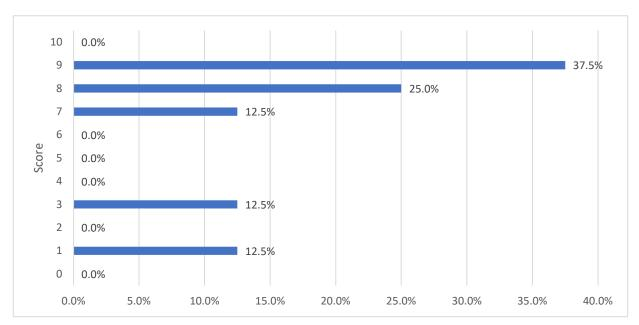


Q3: Overall the learning material was well presented and clear



Score	0	1	2	3	4	5	6	7	8	9	10
Count	0	1	0	1	0	2	0	0	4	0	0

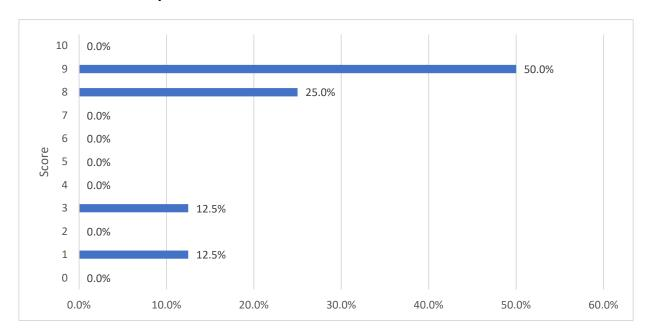
Q4: The assignments and questions for reflection were very helpful to better master the topic



Score	0	1	2	3	4	5	6	7	8	9	10
Count	0	1	0	1	0	0	0	1	2	3	0

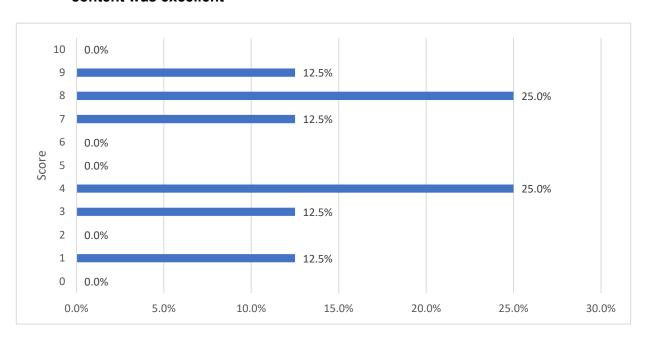


Q5: The self-assessment questions at the end really helped me to test my knowledge about the topic



Score	0	1	2	3	4	5	6	7	8	9	10
Count	0	1	0	1	0	0	0	0	2	4	0

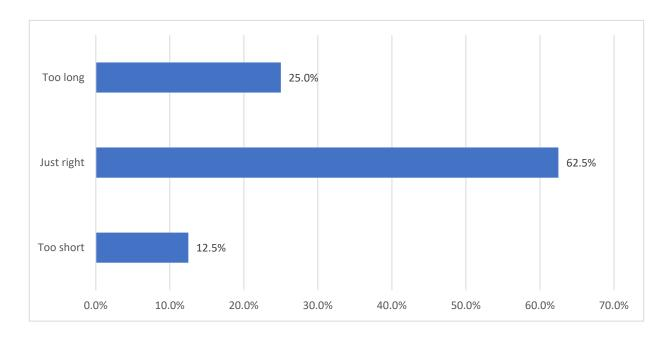
Q6: The overall quality of the images/graphs/videos/PowerPoints imbedded in the content was excellent



Score	0	1	2	3	4	5	6	7	8	9	10
Count	0	1	0	1	2	0	0	1	2	1	0

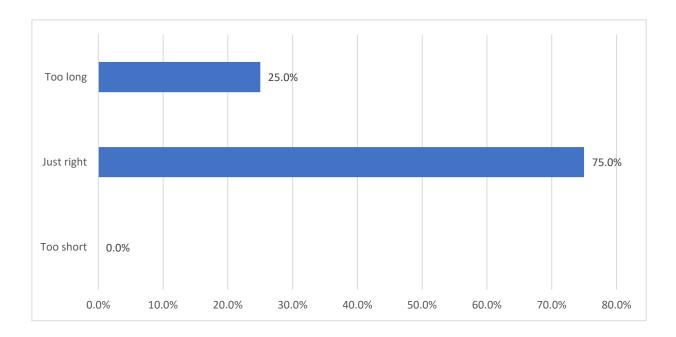


Q7: The amount of text for this module was:



Response	Too short	Just right	Too long
Count	1	5	2

Q8: The study time estimated for this module was:



Response	Too short	Just right	Too long
Count	0	6	2



Q9: What are the three best features of this module for you?

The clarity of the concepts adressed.

To have practical demonstrations.

To have evaluations of the acquired knowledge.

Content, quantity, organisation

Quiz

- . Interview at the begining
- . Summary podcast
- . Text with figures
- well organised
- important definitions and concepts

interview complexity

show in the end

written info at the beginning

interactive cases

test

Q10: Please give any suggestions or comments here

English not always as clear

Be aware that the 2 podcasts with the summaries are the same!!!

The possibility to telecharge the course in PDF



Module 2 - Practise of patient education

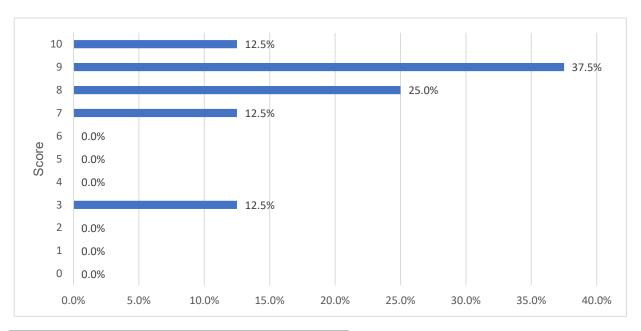
Number of survey participants: 8

Survey participants were asked to give a score between 0 to 10.

0 being very poor.

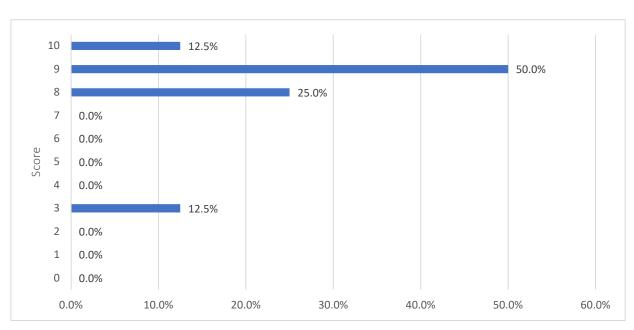
10 being excellent.

Q1: The module was very well organised



Score	0	1	2	3	4	5	6	7	8	9	10
Count	0	0	0	1	0	0	0	1	2	3	1

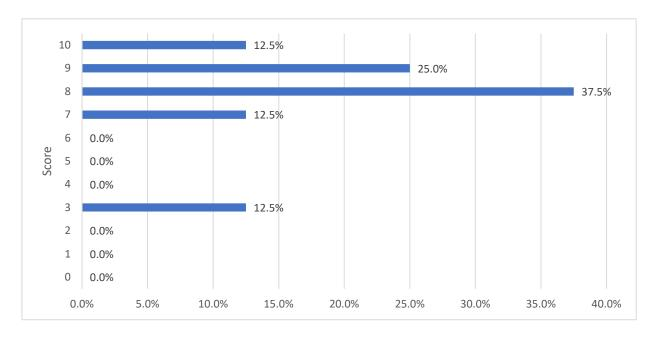
Q2: The learning objectives and actual teaching content matched well



Score	0	1	2	3	4	5	6	7	8	9	10
Count	0	0	0	1	0	0	0	0	2	4	1

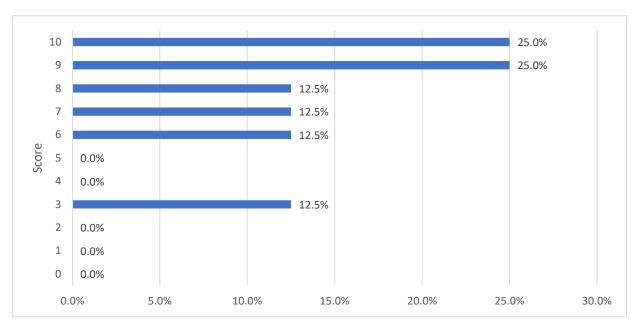


Q3: Overall the learning material was well presented and clear



Score	0	1	2	3	4	5	6	7	8	9	10
Count	0	0	0	1	0	0	0	1	3	2	1

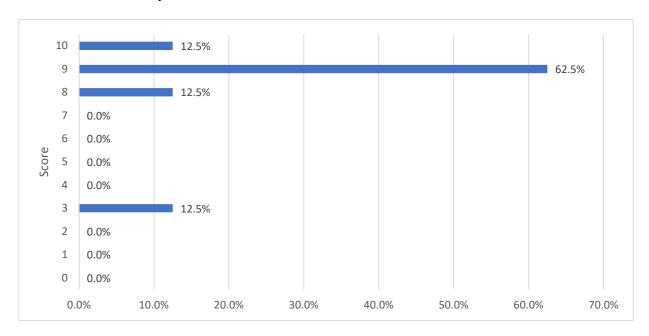
Q4: The assignments and questions for reflection were very helpful to better master the topic



Score	0	1	2	3	4	5	6	7	8	9	10
Count	0	0	0	1	0	0	1	1	1	2	2

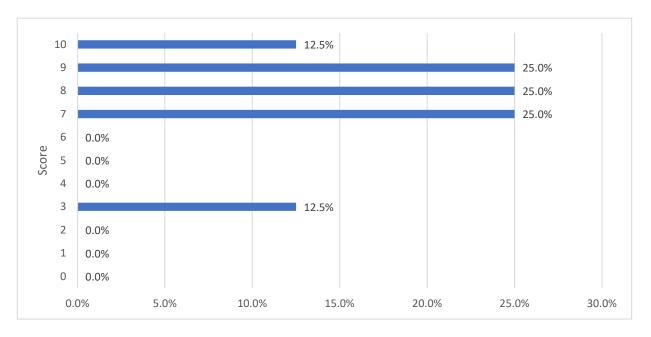


Q5: The self-assessment questions at the end really helped me to test my knowledge about the topic



Sc	ore	0	1	2	3	4	5	6	7	8	9	10
Co	unt	0	0	0	1	0	0	0	0	1	5	1

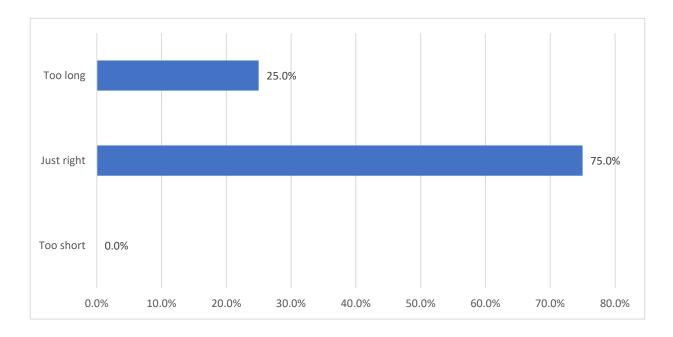
Q6: The overall quality of the images/graphs/videos/PowerPoints imbedded in the content was excellent



Score	0	1	2	3	4	5	6	7	8	9	10
Count	0	0	0	1	0	0	0	2	2	2	1

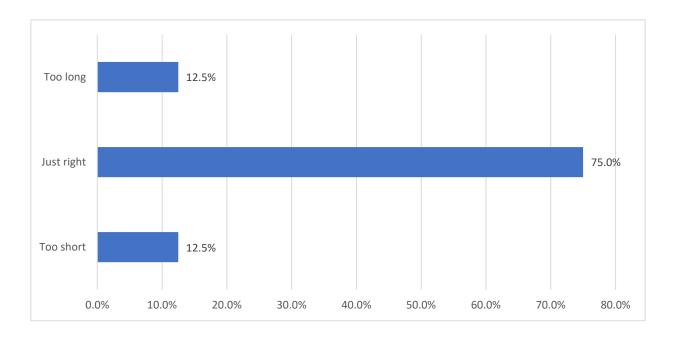


Q7: The amount of text for this module was:



Response	Too short	Just right	Too long
Count	0	6	2

Q8: The study time estimated for this module was:



Response	Too short	Just right	Too long
Count	1	6	1



Q9: What are the three best features of this module for you?

Expose the Biopsychosocial model.

Expose and learn how to explore the educational diagnosis.

Having acess to a interview guide to structure a educational diagnosis.

Content, images, questions

podcast

- clear language
- simple definitions
- the interactive case

Schema

test

Drawings

interviews

Lots of practical information



Q10: Please give any suggestions or comments here

stop long podcast

The podcasts should summarize the information learned through the course not only reading again the whole course



Module 3 - Concreate realisation of a patient education programme

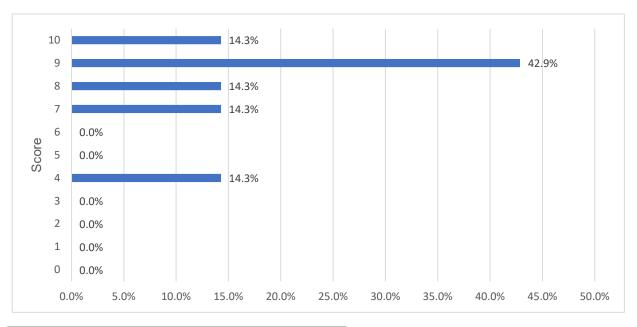
Number of survey participants: 7

Survey participants were asked to give a score between 0 to 10.

0 being very poor.

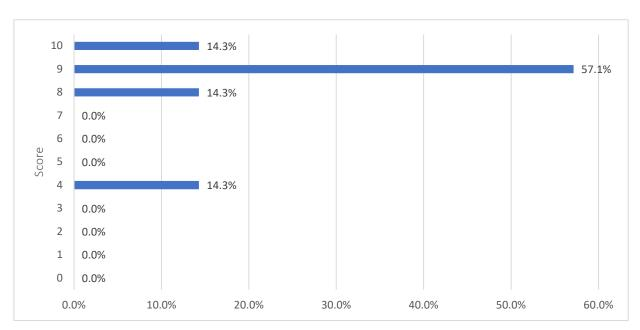
10 being excellent.

Q1: The module was very well organised



Score	0	1	2	3	4	5	6	7	8	9	10
Count	0	0	0	0	1	0	0	1	1	3	1

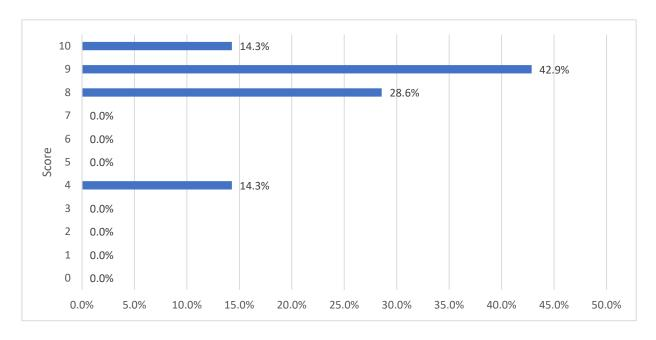
Q2: The learning objectives and actual teaching content matched well



Score	0	1	2	3	4	5	6	7	8	9	10
Count	0	0	0	0	1	0	0	0	1	4	1

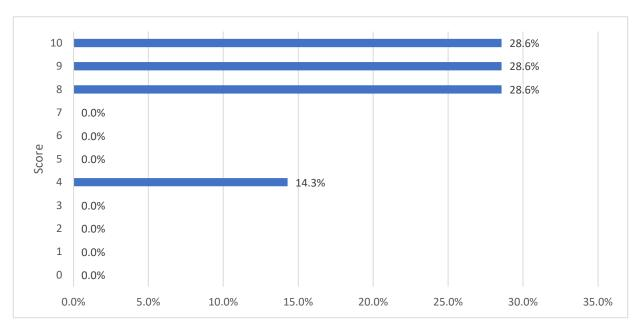


Q3: Overall the learning material was well presented and clear



Score	0	1	2	3	4	5	6	7	8	9	10
Count	0	0	0	0	1	0	0	0	2	3	1

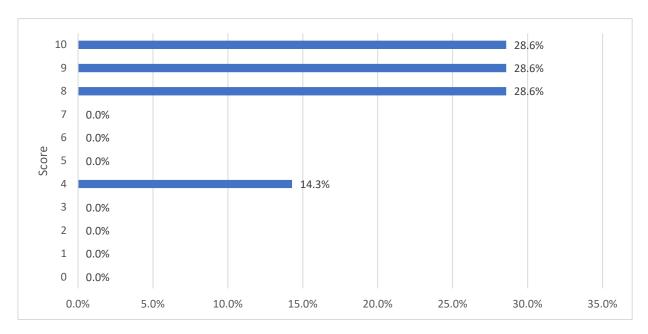
Q4: The assignments and questions for reflection were very helpful to better master the topic



s	core	0	1	2	3	4	5	6	7	8	9	10
С	ount	0	0	0	0	1	0	0	0	2	2	2

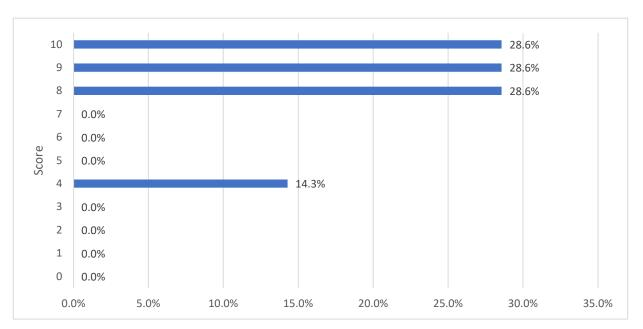


Q5: The self-assessment questions at the end really helped me to test my knowledge about the topic



So	core	0	1	2	3	4	5	6	7	8	9	10
C	ount	0	0	0	0	1	0	0	0	2	2	2

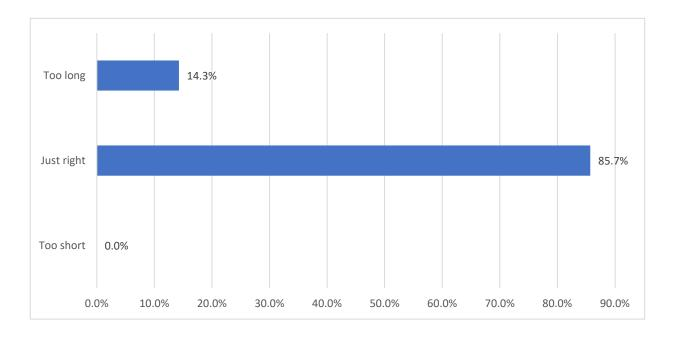
Q6: The overall quality of the images/graphs/videos/PowerPoints imbedded in the content was excellent



Score	0	1	2	3	4	5	6	7	8	9	10
Count	0	0	0	0	1	0	0	0	2	2	2

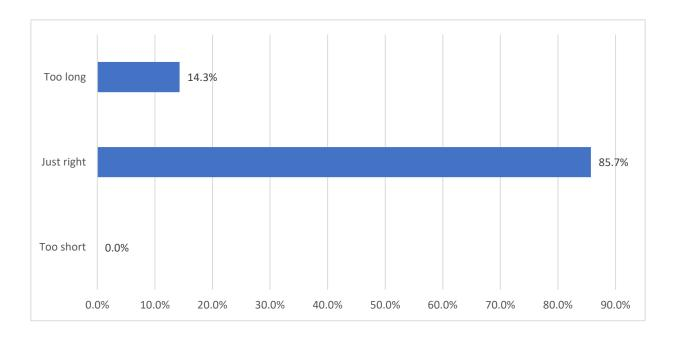


Q7: The amount of text for this module was:



Response	Too short	Just right	Too long
Count	0	6	1

Q8: The study time estimated for this module was:



Response	Too short	Just right	Too long
Count	0	6	1



Q9: What are the three best features of this module for you?

Knowing the steps to perform an Educational Workshop.

Knowing the tools available to perform an Educational Workshop.

Knowing how to evaluate the programme.

the interactive case, the self-assessment questions and the content of this module

- . Practical
- . The video presenting workshop
- . 2 mini-evaluations

too long

too long

too long

Text, tables, questions



Q10: Please give any suggestions or comments here

There should be a standardization of the language spoken throughout the course, which should be English. Because it is very difficult for a student who speaks a language other than French and English to follow and understand a video where there is a person speaking French and the subtitles are in English.



Module 4 - Future of patient education

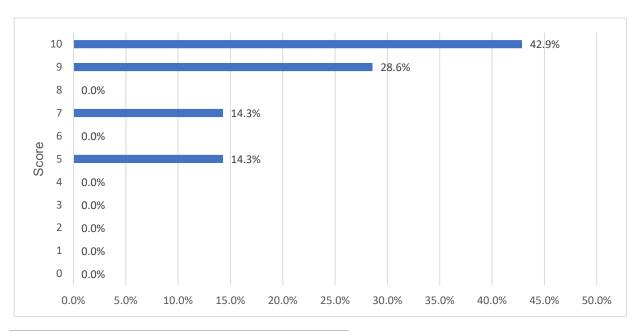
Number of survey participants: 7

Survey participants were asked to give a score between 0 to 10.

0 being very poor.

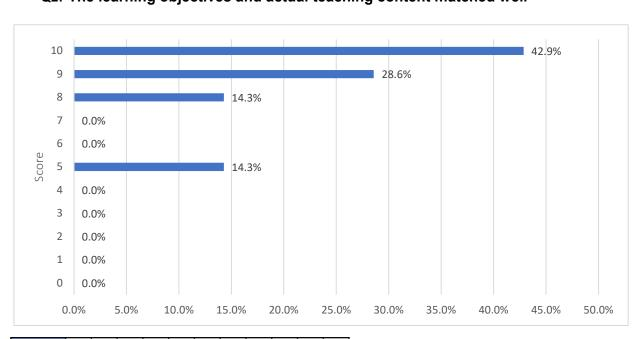
10 being excellent.

Q1: The module was very well organised



Score	0	1	2	3	4	5	6	7	8	9	10
Count	0	0	0	0	0	1	0	1	0	2	3

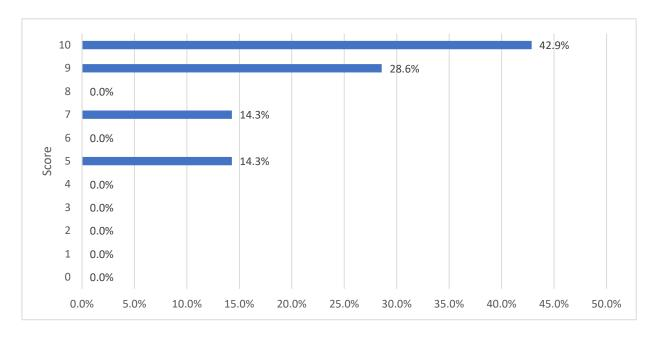
Q2: The learning objectives and actual teaching content matched well



Score	0	1	2	3	4	5	6	7	8	9	10
Count	0	0	0	0	0	1	0	0	1	2	3

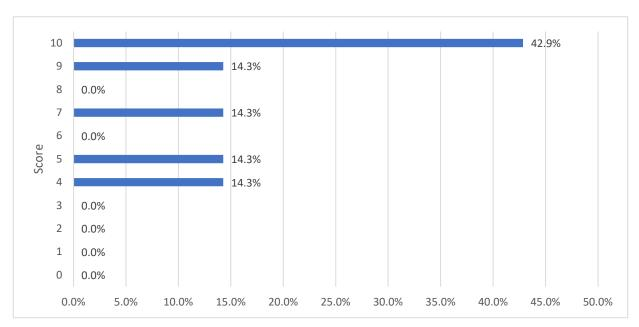


Q3: Overall the learning material was well presented and clear



Score	0	1	2	3	4	5	6	7	8	9	10
Count	0	0	0	0	0	1	0	1	0	2	3

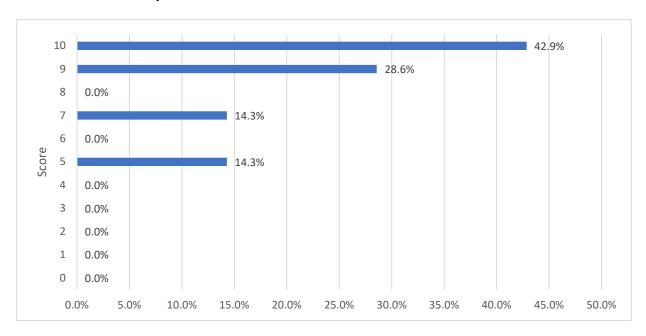
Q4: The assignments and questions for reflection were very helpful to better master the topic



Score	0	1	2	3	4	5	6	7	8	9	10
Count	0	0	0	0	1	1	0	1	0	1	3

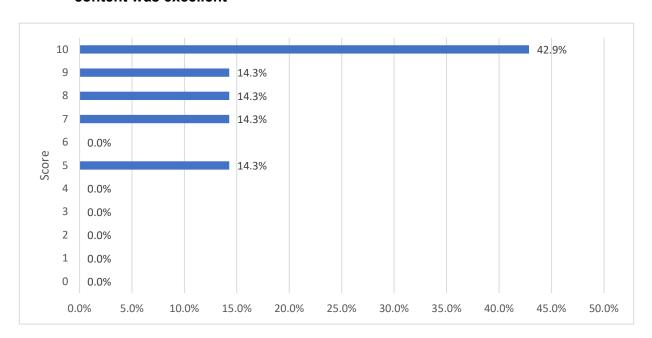


Q5: The self-assessment questions at the end really helped me to test my knowledge about the topic



Score	0	1	2	3	4	5	6	7	8	9	10
Count	0	0	0	0	0	1	0	1	0	2	3

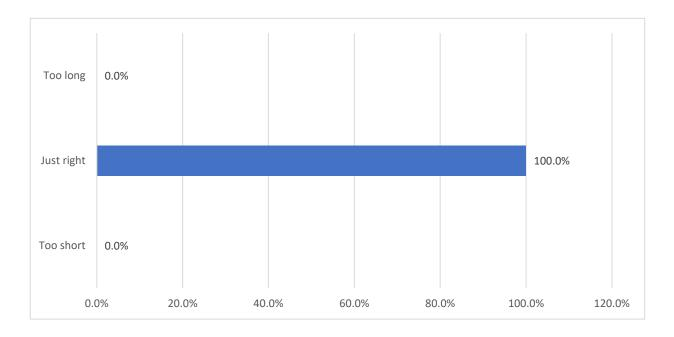
Q6: The overall quality of the images/graphs/videos/PowerPoints imbedded in the content was excellent



Score	0	1	2	3	4	5	6	7	8	9	10
Count	0	0	0	0	0	1	0	1	1	1	3

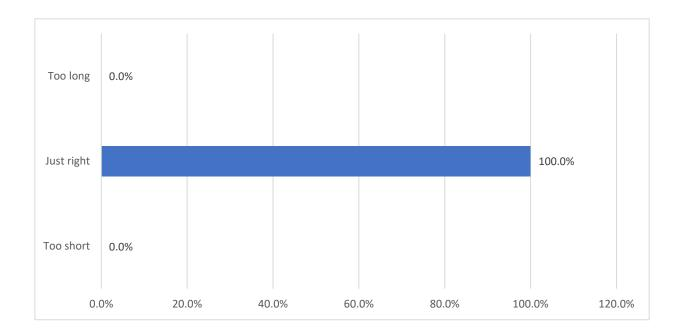


Q7: The amount of text for this module was:



Response	Too short	Just right	Too long		
Count	0	7	0		

Q8: The study time estimated for this module was:



Response	Too short	Just right	Too long		
Count	0	7	0		



Q9: What are the three best features of this module for you?

very explicit, efficient

just right

Interactive case, the draws with the resume

To know the steps that we have to take in count when we practice PE

Knowing more about qualitative research

Awareness of the diferences between qualitative and quantitative research

IDD 1 et 3

Format, questions, content



Q10: Please give any suggestions or comments here

Videos talking in English.