

Survey Analysis:

1st EULAR Evidence Based Practice Online Course for Health Professionals

Total number of learners: 22

Survey format: Participants are asked to rate on how much they agree with the statement on a scale of 1 to 10; 10 being the best score.

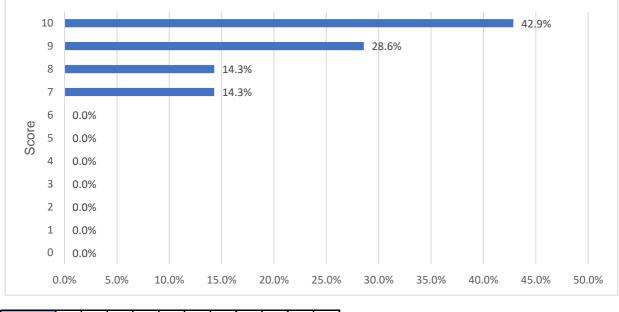
Quicklinks:

- Module 1 Basics and principles of evidence-based practice
- Module 2 Turning the information needs into clinical questions that can be answered
- Module 3 Find the best evidence available to answer the question
- Module 4 Critical appraisal of scientific literature, regarding validity, relevance and applicability: clinical trials
- Module 5 Critical appraisal of scientific literature, regarding validity, relevance and applicability: systematic reviews
- Module 6 Critical appraisal of scientific literature, regarding validity, relevance and applicability: diagnostic accuracy studies (cross-sectional)
- Module 7 Guidelines, recommendations and points to consider for use in evidence-based practice

Module 1 - Basics and principles of evidence-based practice

Number of survey participants: 7

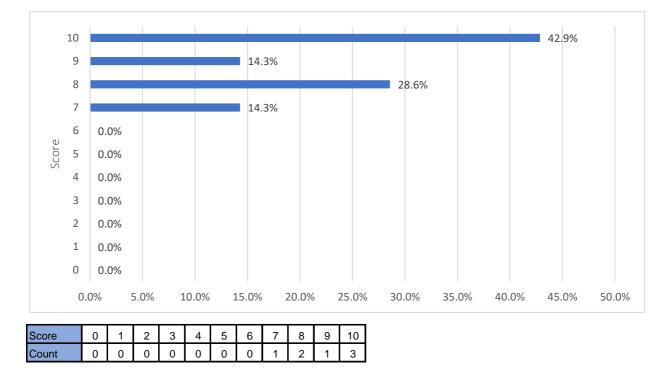
Survey participants were asked to give a score between 0 to 10. 0 being very poor. 10 being excellent.



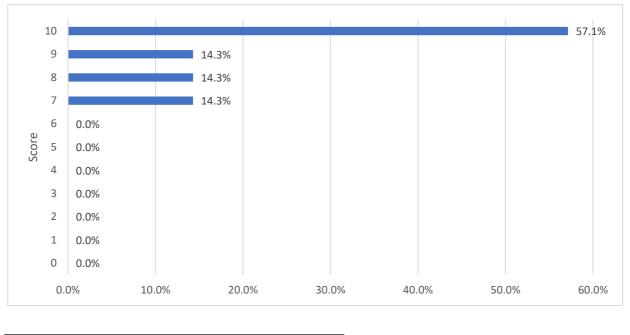
Q1: The module was very well organised

Score	0	1	2	3	4	5	6	7	8	9	10
Count	0	0	0	0	0	0	0	1	1	2	3

Q2: The learning objectives and actual teaching content matched well



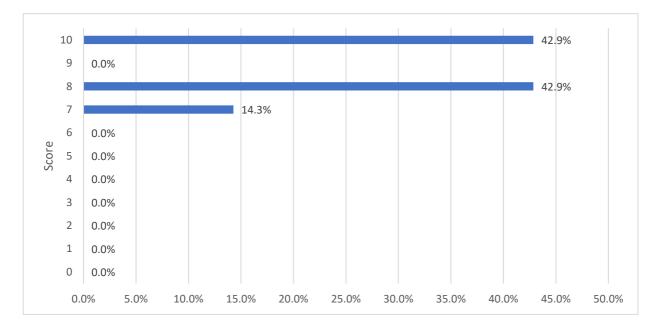




Q3: Overall the learning material was well presented and clear

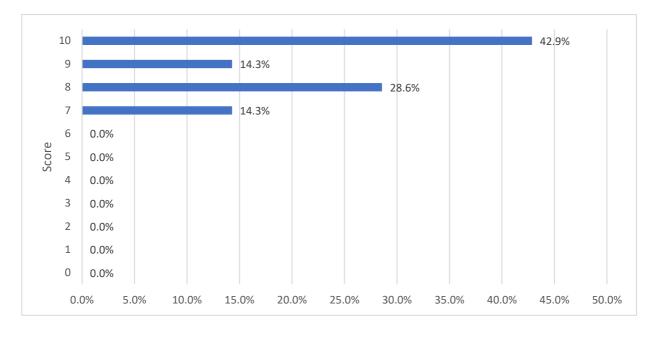
Score	0	1	2	3	4	5	6	7	8	9	10
Count	0	0	0	0	0	0	0	1	1	1	4

Q4: The assignments and questions for reflection were very helpful to better master the topic



Score	0	1	2	3	4	5	6	7	8	9	10
Count	0	0	0	0	0	0	0	1	3	0	3

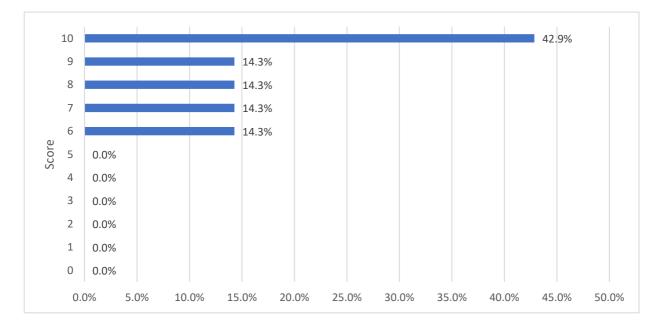




Q5: The self-assessment questions at the end really helped me to test my knowledge
about the topic

Score	0	1	2	3	4	5	6	7	8	9	10
Count	0	0	0	0	0	0	0	1	2	1	3

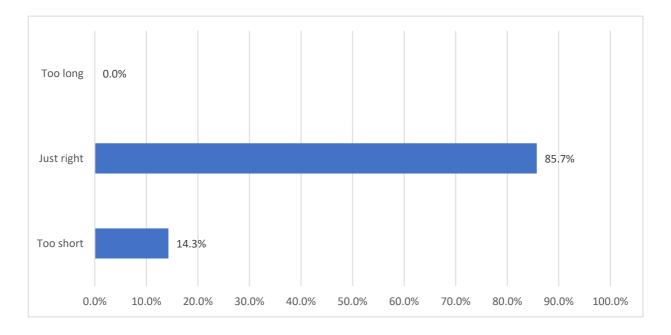
Q6: The overall quality of the images/graphs/videos/PowerPoints imbedded in the content was excellent



Score	0	1	2	3	4	5	6	7	8	9	10
Count	0	0	0	0	0	0	1	1	1	1	3

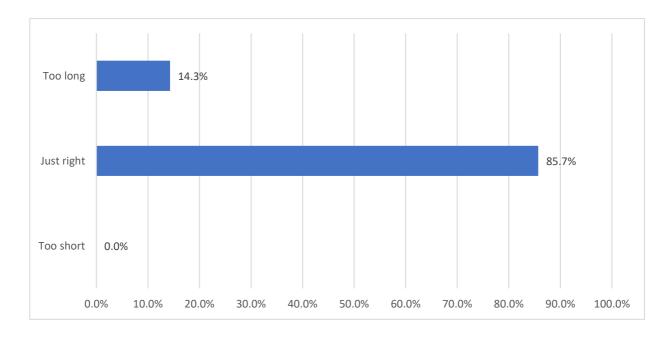


Q7: The amount of text for this module was:



Response	Too short	Just right	Too long
Count	1	6	0

Q8: The study time estimated for this module was:



Response	Too short	Just right	Too long
Count	0	6	1

european alliance of associations for rheumatology

Q9: What are the three best features of this module for you?

e familiar with the topic organizing my thoughts nowing the historical story of EBP
imple pasic practical
asy to undestand Jsefull Juality of information
Content,graphics, format
Drganization, short extension and images
Well presented material The self-assessment questions The overall quality of the images

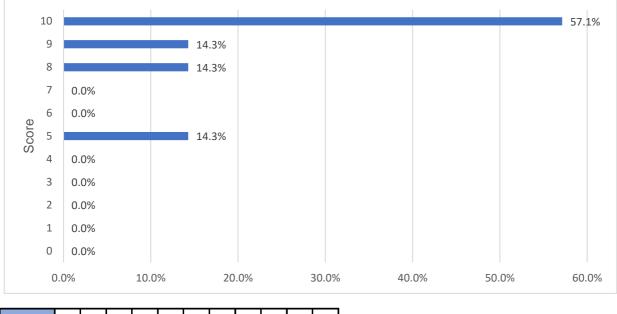
Module 2 - Turning the information needs into clinical questions

that can be answered

Number of survey participants: 7

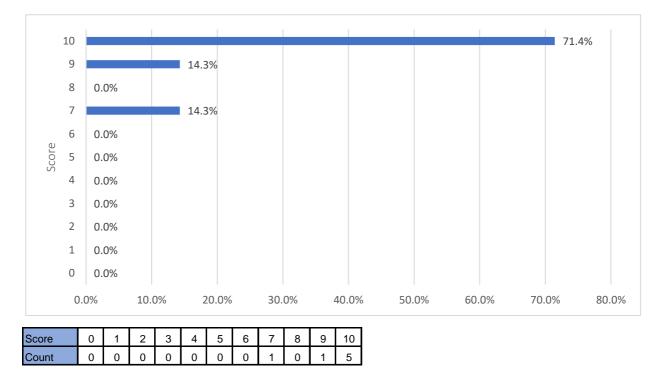
Survey participants were asked to give a score between 0 to 10. 0 being very poor. 10 being excellent.

Q1: The module was very well organised

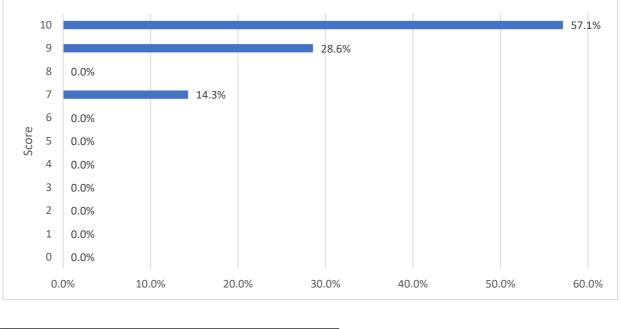


Score	0	1	2	3	4	5	6	7	8	9	10
Count	0	0	0	0	0	1	0	0	1	1	4

Q2: The learning objectives and actual teaching content matched well



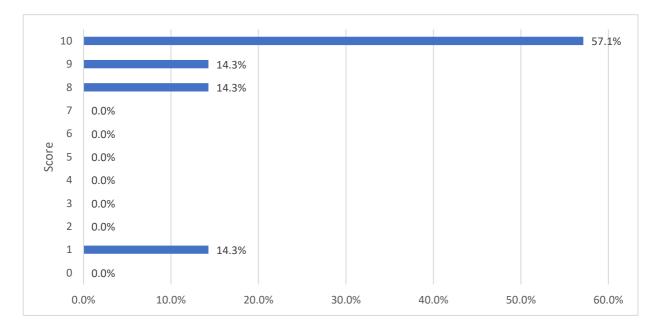




Q3: Overall the learning material was well presented and clear

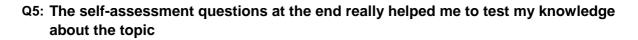
Score	0	1	2	3	4	5	6	7	8	9	10
Count	0	0	0	0	0	0	0	1	0	2	4

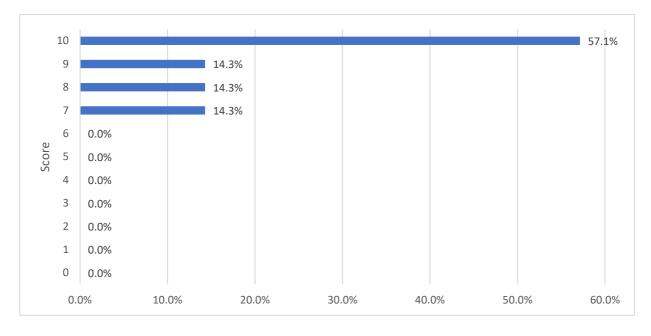
Q4: The assignments and questions for reflection were very helpful to better master the topic



Score	0	1	2	3	4	5	6	7	8	9	10
Count	0	1	0	0	0	0	0	0	1	1	4

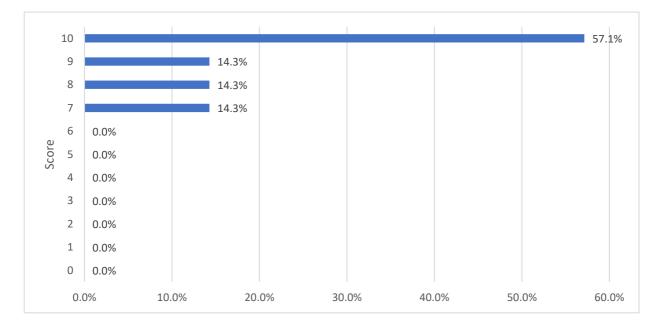






Score	0	1	2	3	4	5	6	7	8	9	10
Count	0	0	0	0	0	0	0	1	1	1	4


Q6: The overall quality of the images/graphs/videos/PowerPoints imbedded in the content was excellent



Score	0	1	2	3	4	5	6	7	8	9	10
Count	0	0	0	0	0	0	0	1	1	1	4




Q7: The amount of text for this module was:



Response	Too short	Just right	Too long
Count	1	6	0

Q8: The study time estimated for this module was:



Response	Too short	Just right	Too long
Count	0	6	1

european Alliance of associations for rheumatology

Q9: What are the three best features of this module for you?

simple clear	
concise clear simple	
quality of the material Love the interactive cases The amout of text its just right	
images, graphs and self-assessment questions.	
Summary, images and exercises	
Format, graphics, content	

Module 3 - Find the best evidence available to answer the question

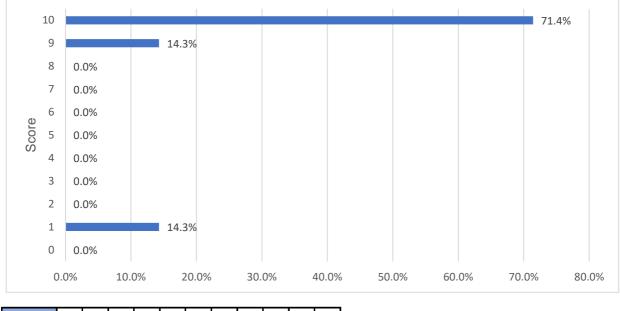
eular

EUROPEAN ALLIANCE OF ASSOCIATIONS FOR RHEUMATOLOGY

Number of survey participants: 7

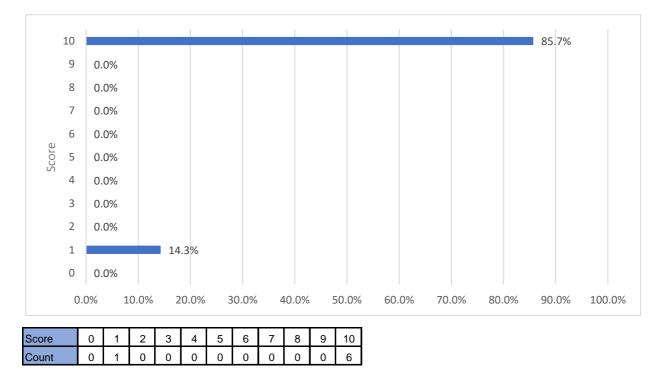
Survey participants were asked to give a score between 0 to 10. 0 being very poor. 10 being excellent.

Q1: The module was very well organised



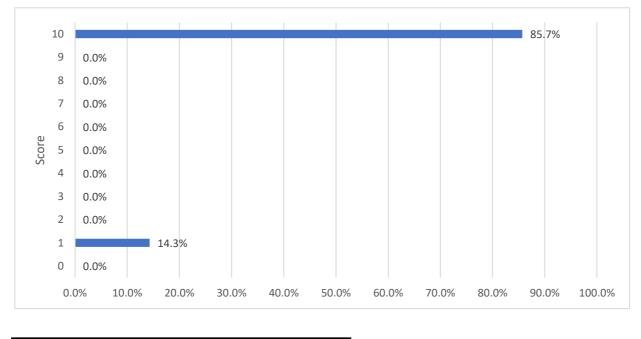
Score	0	1	2	3	4	5	6	7	8	9	10
Count	0	1	0	0	0	0	0	0	0	1	5

Q2: The learning objectives and actual teaching content matched well



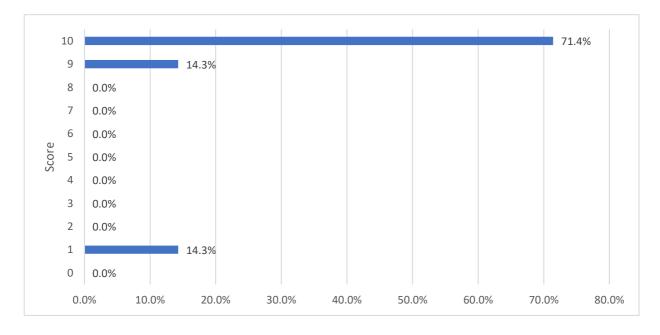


Q3: Overall the learning material was well presented and clear



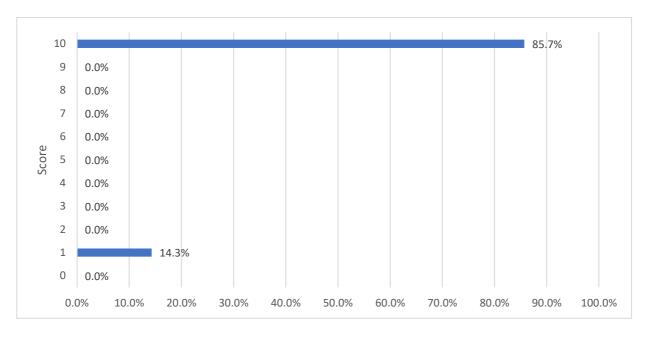
Score	0	1	2	3	4	5	6	7	8	9	10
Count	0	1	0	0	0	0	0	0	0	0	6

Q4: The assignments and questions for reflection were very helpful to better master the topic



Score	0	1	2	3	4	5	6	7	8	9	10
Count	0	1	0	0	0	0	0	0	0	1	5

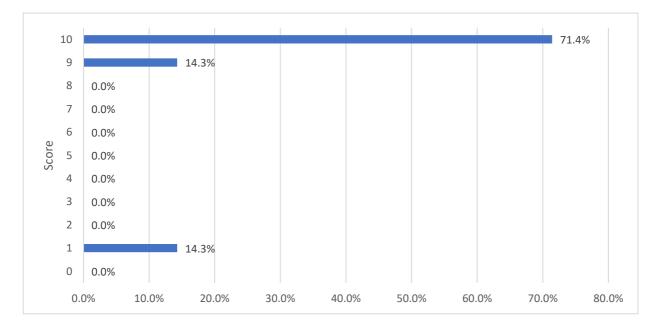




Q5: The self-assessment questions at the end really helped me to test my knowledge
about the topic

Score	0	1	2	3	4	5	6	7	8	9	10
Count	0	1	0	0	0	0	0	0	0	0	6

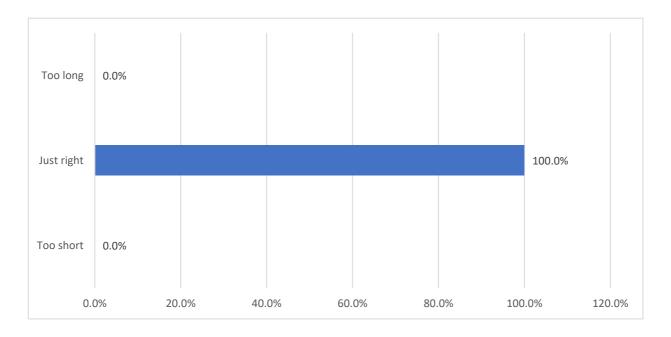
Q6: The overall quality of the images/graphs/videos/PowerPoints imbedded in the content was excellent



Score	0	1	2	3	4	5	6	7	8	9	10
Count	0	1	0	0	0	0	0	0	0	1	5

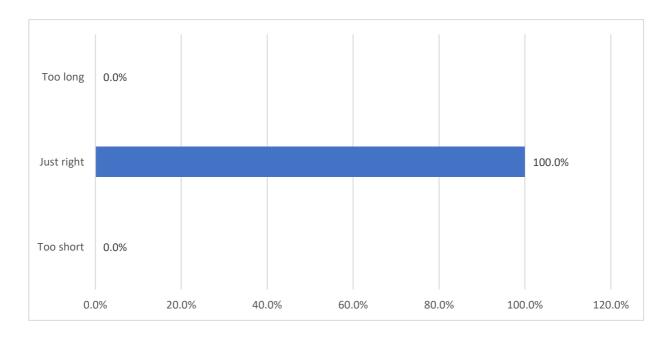


Q7: The amount of text for this module was:



Response	Too short	Just right	Too long
Count	0	7	0

Q8: The study time estimated for this module was:



Response	Too short	Just right	Too long
Count	0	7	0



Q9: What are the three best features of this module for you?

Content , quality , examples

Clear informative

concise

images, graphs and self-assessment questions

practical examples

Figures and examples

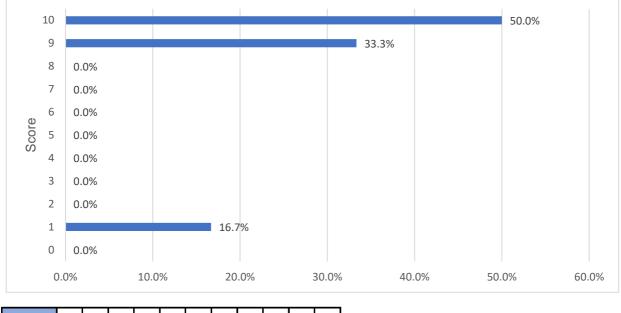


Module 4 - Critical appraisal of scientific literature, regarding validity, relevance and applicability: clinical trials

Number of survey participants: 6

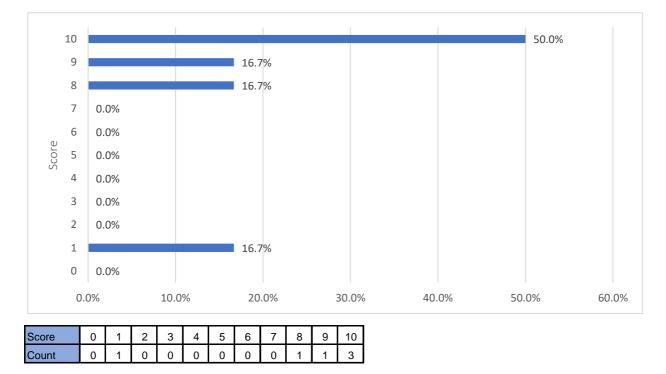
Survey participants were asked to give a score between 0 to 10. 0 being very poor. 10 being excellent.

Q1: The module was very well organised

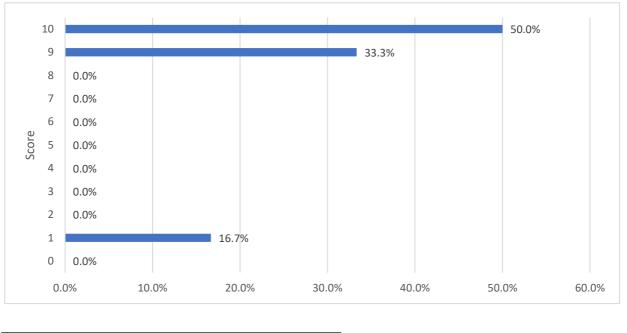


Score	0	1	2	3	4	5	6	7	8	9	10
Count	0	1	0	0	0	0	0	0	0	2	3

Q2: The learning objectives and actual teaching content matched well



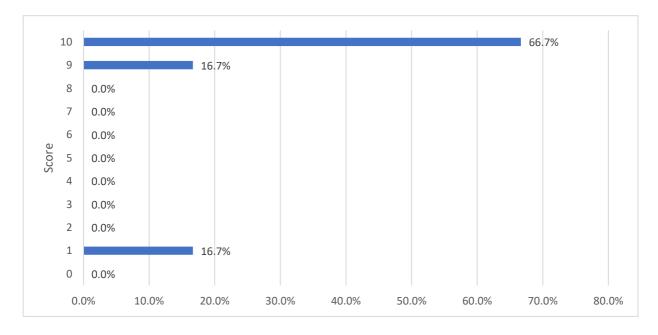




Q3: Overall the learning material was well presented and clear

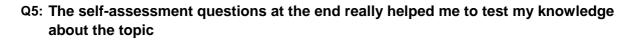
Score	0	1	2	3	4	5	6	7	8	9	10
Count	0	1	0	0	0	0	0	0	0	2	3

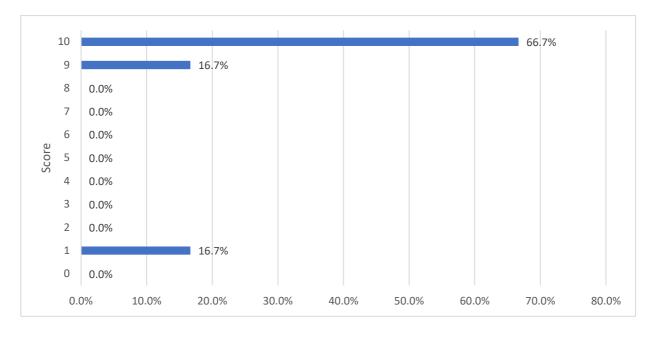
Q4: The assignments and questions for reflection were very helpful to better master the topic



Score	0	1	2	3	4	5	6	7	8	9	10
Count	0	1	0	0	0	0	0	0	0	1	4

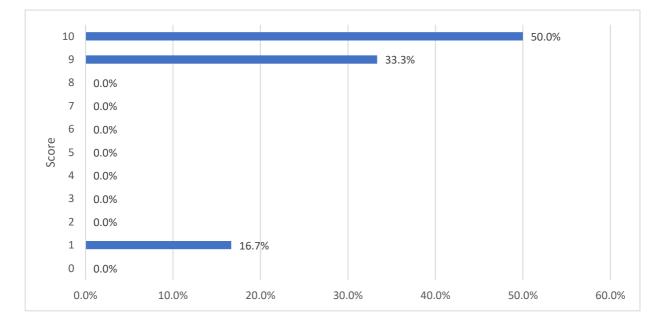






Score	0	1	2	3	4	5	6	7	8	9	10
Count	0	1	0	0	0	0	0	0	0	1	4

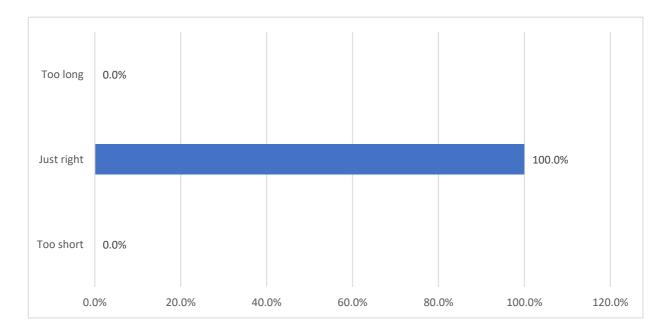
Q6: The overall quality of the images/graphs/videos/PowerPoints imbedded in the content was excellent



Score	0	1	2	3	4	5	6	7	8	9	10
Count	0	1	0	0	0	0	0	0	0	2	3




Q7: The amount of text for this module was:



Response	Too short	Just right	Too long
Count	0	6	0

Q8: The study time estimated for this module was:



Response	Too short	Just right	Too long
Count	0	6	0



Q9: What are the three best features of this module for you?

The quality of the material

Concise, schematic and summarized

All. clear and informative

Quality, flow Hobart's, example

Module 5 - Critical appraisal of scientific literature, regarding validity, relevance and applicability: systematic reviews

Number of survey participants: 4

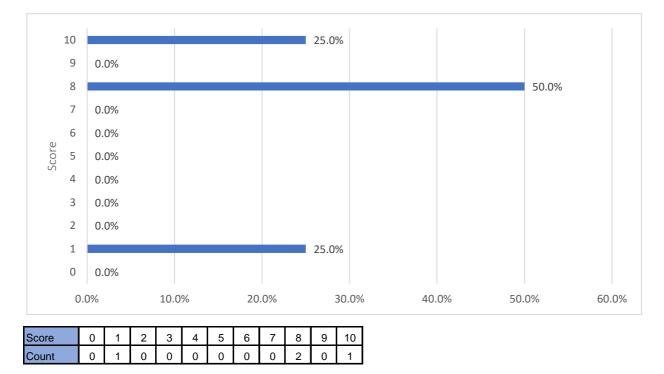
Survey participants were asked to give a score between 0 to 10. 0 being very poor. 10 being excellent.

10 25.0% 9 25.0% 8 25.0% 7 0.0% 6 0.0% Score 5 0.0% 4 0.0% 0.0% 3 2 0.0% 1 25.0% 0 0.0% 0.0% 5.0% 10.0% 15.0% 20.0% 25.0% 30.0%

Q1: The module was very well organised

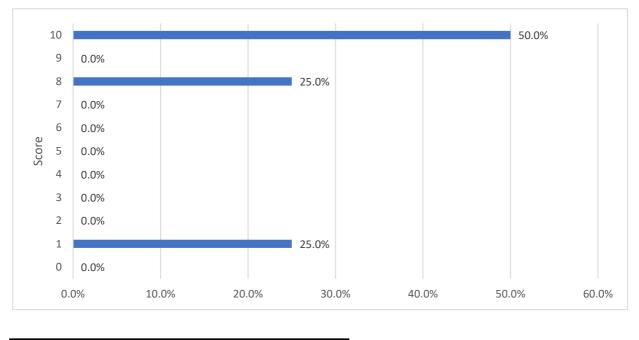
Score	0	1	2	3	4	5	6	7	8	9	10
Count	0	1	0	0	0	0	0	0	1	1	1

Q2: The learning objectives and actual teaching content matched well



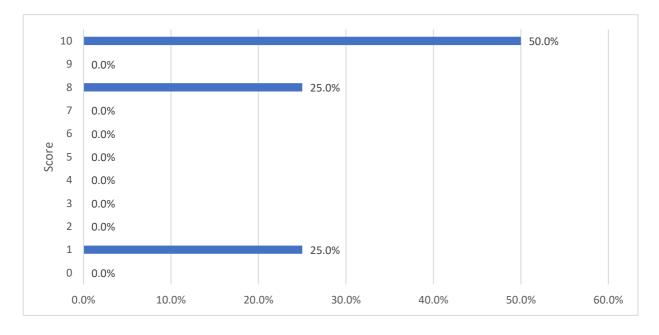






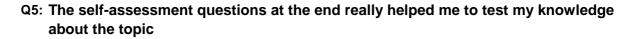
Score	0	1	2	3	4	5	6	7	8	9	10
Count	0	1	0	0	0	0	0	0	1	0	2

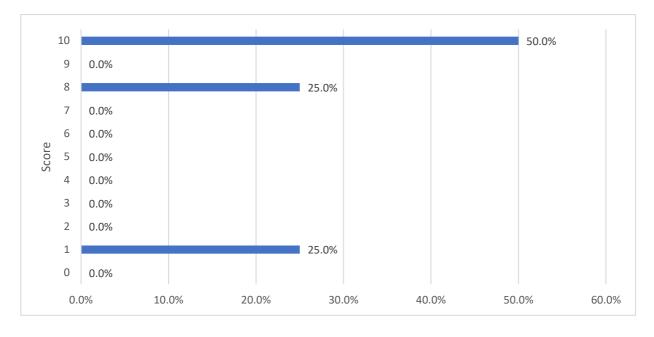
Q4: The assignments and questions for reflection were very helpful to better master the topic



Score	0	1	2	3	4	5	6	7	8	9	10
Count	0	1	0	0	0	0	0	0	1	0	2

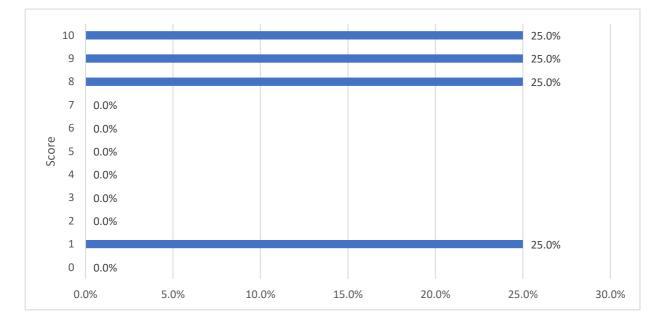






Score	0	1	2	3	4	5	6	7	8	9	10
Count	0	1	0	0	0	0	0	0	1	0	2


Q6: The overall quality of the images/graphs/videos/PowerPoints imbedded in the content was excellent



Score	0	1	2	3	4	5	6	7	8	9	10
Count	0	1	0	0	0	0	0	0	1	1	1




Q7: The amount of text for this module was:



Response	Too short	Just right	Too long
Count	0	4	0

Q8: The study time estimated for this module was:



Response	Too short	Just right	Too long
Count	0	4	0



Q9: What are the three best features of this module for you?

clear informative

Content, quantity, example

i love the material and the self assesment

Module 6 - Critical appraisal of scientific literature, regarding validity, relevance and applicability: diagnostic accuracy studies (cross-sectional).

Number of survey participants: 4

0 0

Count

0 1

0

0

0

Survey participants were asked to give a score between 0 to 10. 0 being very poor. 10 being excellent.

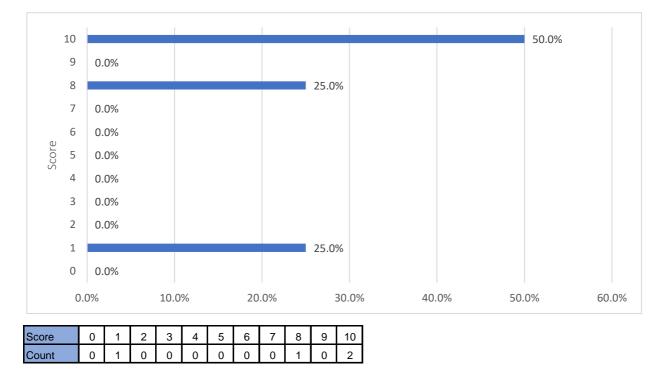
10 25.0% 9 25.0% 8 25.0% 7 0.0% 6 0.0% Score 5 0.0% 4 0.0% 0.0% 3 2 0.0% 1 25.0% 0 0.0% 0.0% 5.0% 10.0% 15.0% 20.0% 25.0% 30.0% Score 0 2 3 4 5 6 7 8 9 10 1

Q1: The module was very well organised

Q2: The learning objectives and actual teaching content matched well

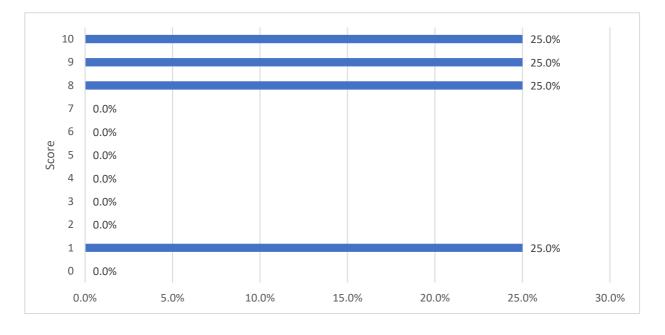
1 1 1

0





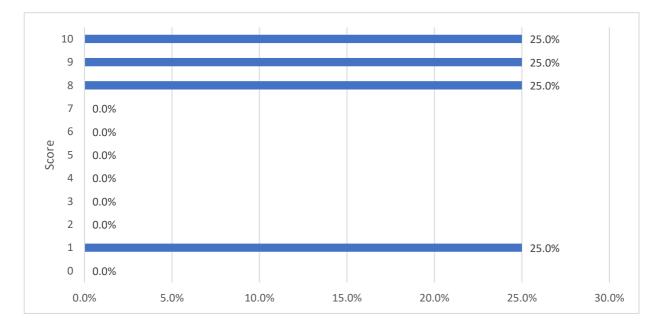
Q3: Overall the learning material was well presented and clear



Score	0	1	2	3	4	5	6	7	8	9	10
Count	0	1	0	0	0	0	0	0	1	1	1


Q4:


The interactive cases were very helpful to my practice?



Score	0	1	2	3	4	5	6	7	8	9	10
Count	0	1	0	0	0	0	0	0	1	1	1








Score	0	1	2	3	4	5	6	7	8	9	10
Count	0	1	0	0	0	0	0	0	1	0	2

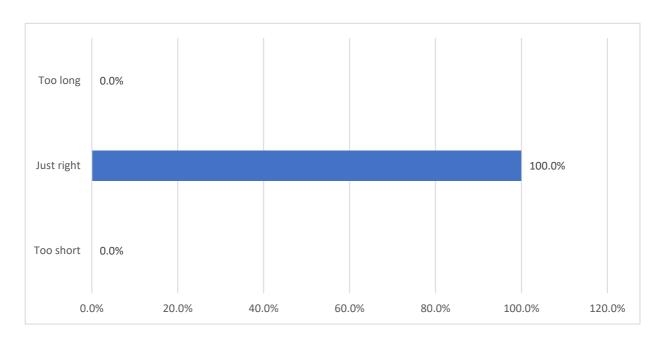
Q6: The overall quality of the images/graphs/videos/PowerPoints imbedded in the content was excellent



Score	0	1	2	3	4	5	6	7	8	9	10
Count	0	1	0	0	0	0	0	0	1	1	1

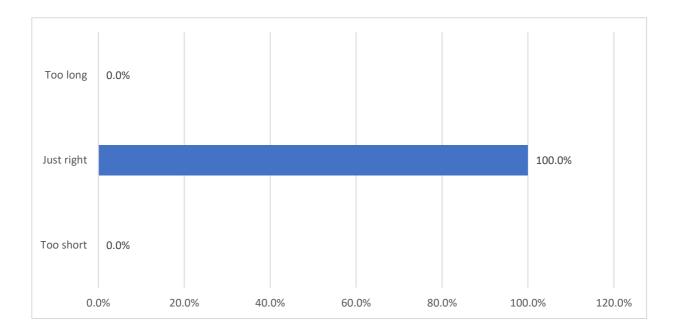


Q7: The amount of text for this module was:



Response	Too short	Just right	Too long
Count	0	4	0

Q8: The study time estimated for this module was:



Response	Too short	Just right	Too long
Count	0	4	0

european alliance of associations for rheumatology

Q9: What are the three best features of this module for you?

clear and informative

Concise, good pictures and examples

Quality, content, description

I think the self assesment, the interactive case and the quality of the infromation are the three best feature

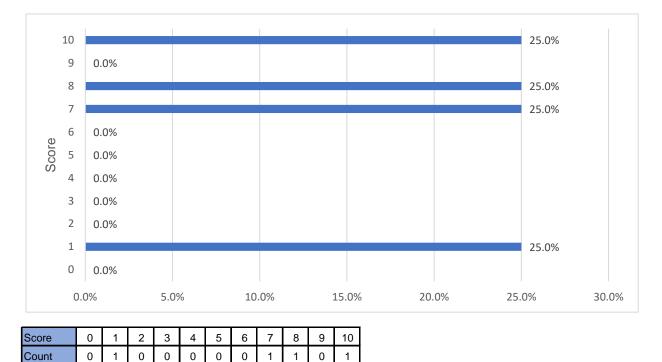
Q10: Please give any suggestions or comments here

I could not find the feedback to the activity

Module 7- Guidelines, recommendations and points to consider for use in evidence-based practice

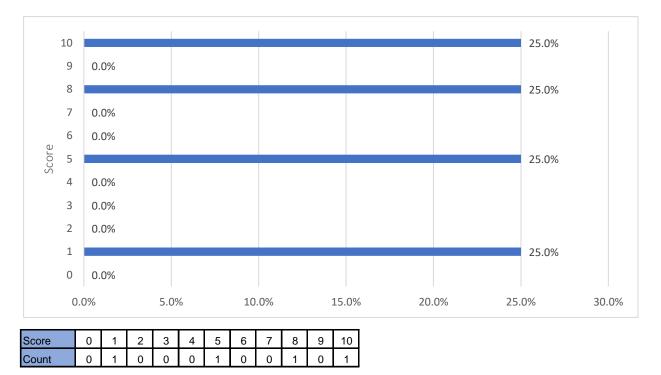
Number of survey participants: 5

Survey participants were asked to give a score between 0 to 10. 0 being very poor. 10 being excellent.

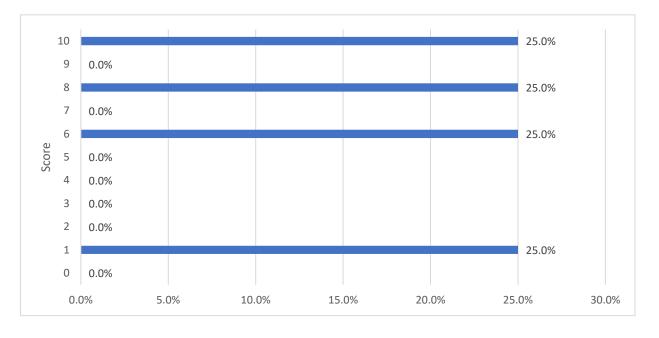


Q1: The module was very well organised

Q2: The learning objectives and actual teaching content matched well





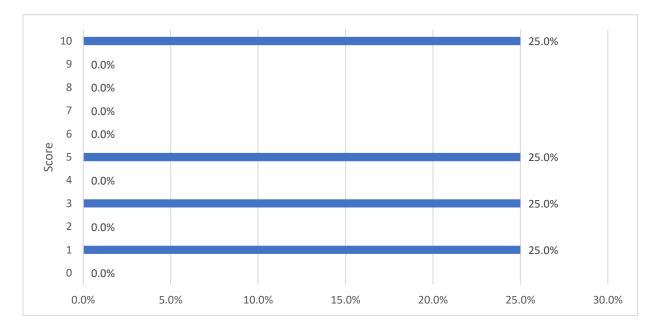


Q3: Overall the learning material was well presented and clear

Score	0	1	2	3	4	5	6	7	8	9	10
Count	0	1	0	0	0	0	1	0	1	0	1

Q4:

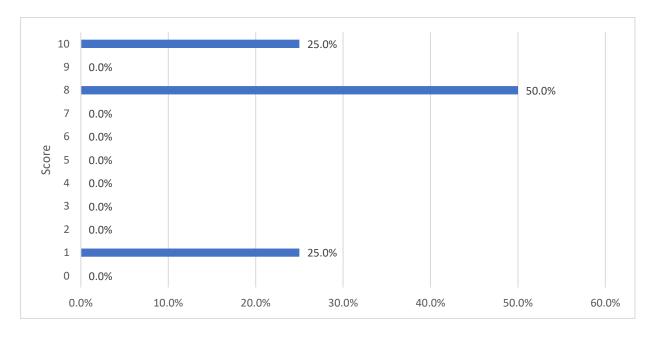
The interactive cases were very helpful to my practice?



Score	0	1	2	3	4	5	6	7	8	9	10
Count	0	1	0	1	0	1	0	0	0	0	1

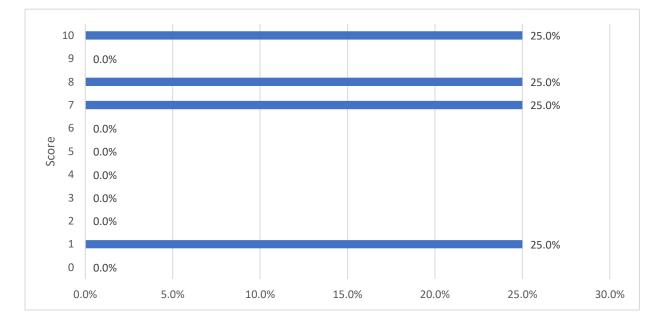


Q5: The self-assessment questions at the end really helped me to test my knowledge about the topic



Score	0	1	2	3	4	5	6	7	8	9	10
Count	0	1	0	0	0	0	0	0	2	0	1

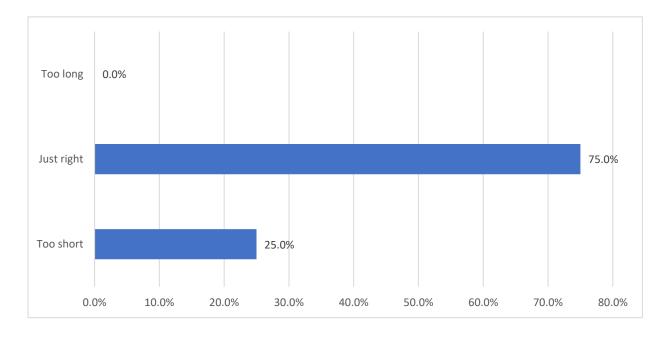
Q6: The overall quality of the images/graphs/videos/PowerPoints imbedded in the content was excellent



Score	0	1	2	3	4	5	6	7	8	9	10
Count	0	1	0	0	0	0	0	1	1	0	1

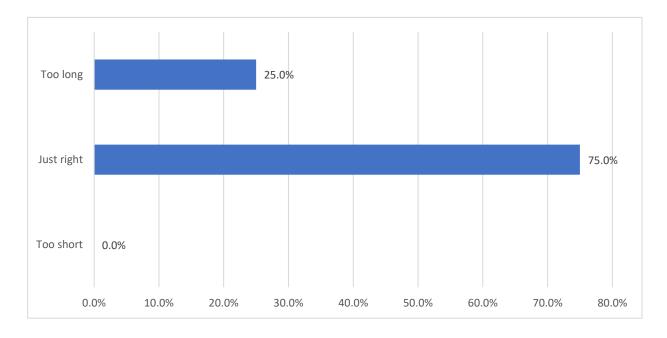


Q7: The amount of text for this module was:



Response	Too short	Just right	Too long
Count	1	3	0

Q8: The study time estimated for this module was:



Response	Too short	Just right	Too long
Count	0	3	1



Q9: What are the three best features of this module for you?

Description, quality, content

clear

I think, the amount of text was to short, its not as clear as the previous modules.

concise, good tables and examples